

2016 Key Men Invitational Scripture Memory Workshop

Chuck Madden and Tom Young

Why Memorize Scripture?

- 1. Do you wish that you knew the Bible better?
- 2. Do you wish that you were better at applying specific scriptures to life's decisions? Scripture memory can help you "index" the Bible.
- 3. We are rightly handle the word of truth (2 Timothy 2:15).
- 4. We are to live on every word from God (Matthew 4:4).
- 5. We are to abide in Christ's word (John 8:31).
- 6. Scripture memory WILL help you with ...
- Wisdom
- Faith
- Perspective
- Guarding your mind
- Temptation
- Prayer
- Ministering to others
- Fellowship with Jesus
- Plus much more!



Scripture Memory is Easier Than You Think

"I know of no other single practice in the Christian life more rewarding, practically speaking, than memorizing Scripture . . . No other single exercise pays greater spiritual dividends! Your prayer life will be strengthened. Your witnessing will be sharper and much more effective. Your attitudes and outlook will begin to change. Your mind will become alert and observant. Your confidence and assurance will be enhanced. Your faith will be solidified."

Chuck Swindoll Seasons of Life


Do you have trouble memorizing your address and phone number?

Play the Abby video.



Scripture Memory Plan

Layout for verse cards



John 5:24

[24] Truly, truly, I say to you, whoever hears my word and believes him who sent me has eternal life. He does not come into judgment, but has passed from death to life. (ESV)

. . .

Review in this order:

Topic → Reference → Passage → Reference

- Write start date on left and finish date (30 or 60 days) on right.
- Fully memorize the scripture on the 1st day.
- Anchor first 2 words to topic/reference by repeating 10 times.
- Add a phrase and repeat 10 times.
- Add phrases until you say the complete verse 10 times.
- You can put the reference on the front instead of a topic.
- I like to put the translation in parentheses.
- Review the verse at least once a day until the finish date.
- Word perfect is the standard.

Repetition Repetition Repetition

Make This Method Your Own!

- If 10 times doesn't do it for you try 30/25/20
- Visual memorization or other mnemonics are powerful techniques.
 - The Hebrews 10:24-25 salad.
 - The Romans 1:16 for/to pattern.
- I know a man that never rewrites his hand written verses!
- I use an Excel spreadsheet and a Word mail merge document.
- I have friends that use a scripture memory app on their phone.





Scripture Memory "You Learn Something; You Learn It!"



Play the Barney video.

Do you still remember all of your old addresses and phone numbers?

Strategy for a Lifetime of Review

Current Review

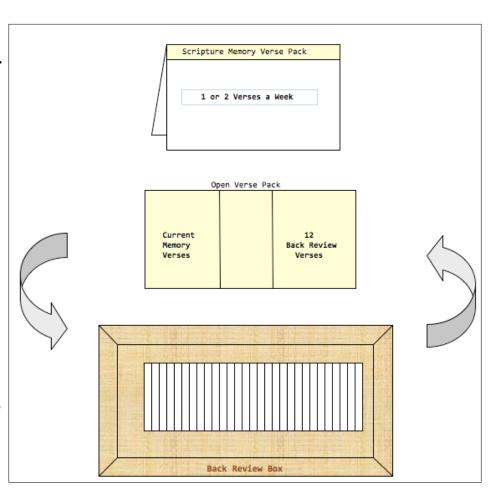
- Review every day for 1 month.
- One verse per week means only 4 new verses at a time.

Back Review

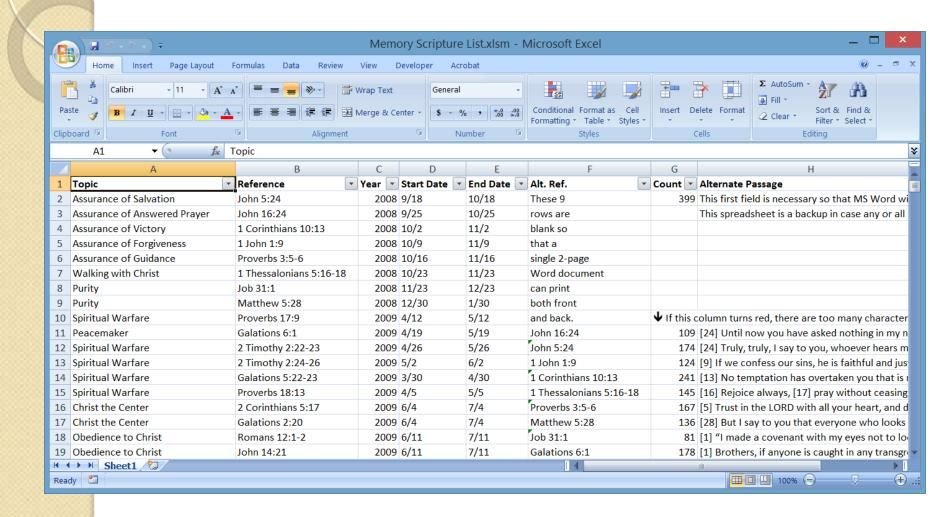
- Review once a week to keep them accurate in your mind.
- Divide your total set into 7 sections and swap out a section each day.

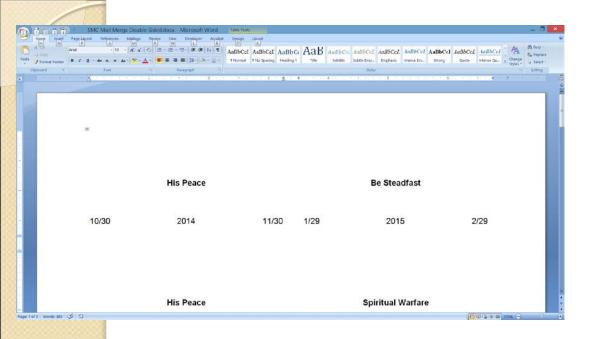
Daily Review

- Review verses during spare moments during the day.
- Finish the pack at night before you go to bed or the next day or punt.
- The goal is to review each scripture once/week.



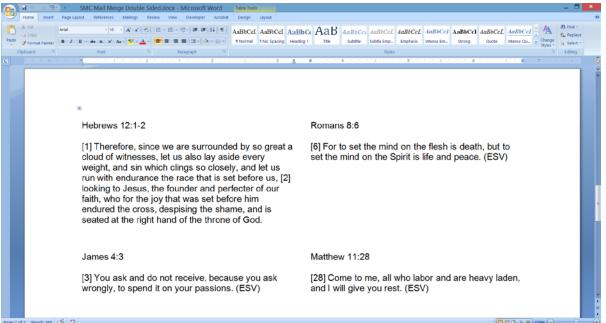
Make Technology Work for You!





MS Word pulls the info from spreadsheet.

I print it on 8½ x 11 business card sheets (10 cards).



"Remember Me" App

New List

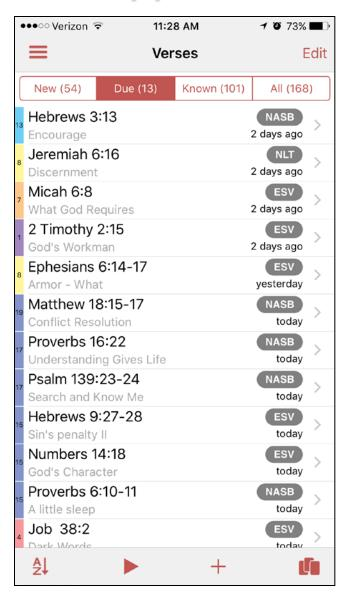
- Enter verses to memorize in the future.
- If God speaks to you about a verse, add it to the list!

Due List

- These are the verses (committed or known) that you will review for the day.
- You can tell the app that you haven't memorized a committed verse (every day) to keep it in the Due list.

Known List

 These are the rest of the verses you know.



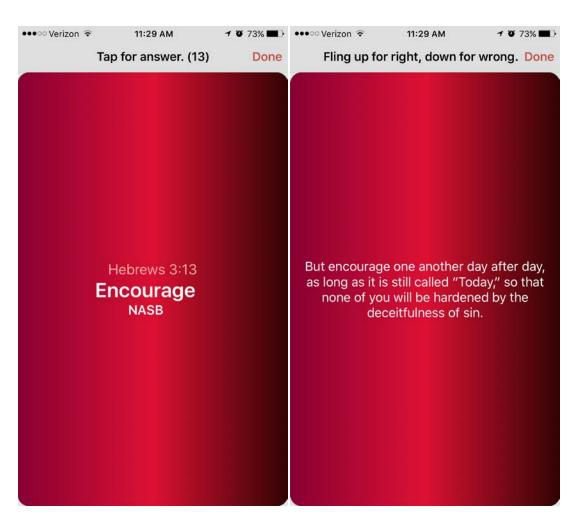
"Remember Me" App

Flash Cards

- You can put the topic on the back.
- On Android you should be able to put the reference on the back.

Other Tools

 There are games and audio tools for memorizing/ reviewing your verses.



"Remember Me" App

Create Verse

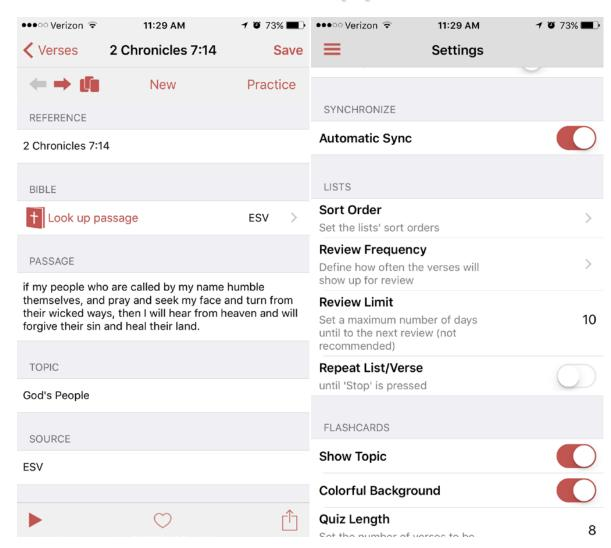
Fill in the fields.

Settings

 The app automatically brings up the verse every x days.

Other Apps

 I have also heard good things about Scripture Typer and VerseByHeart.

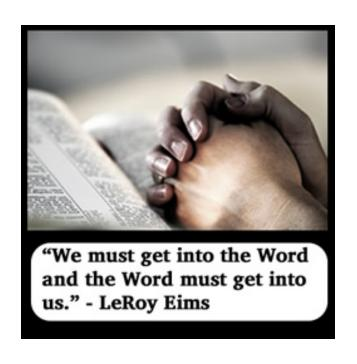


What is Meditation and How Do We Do It?

"In fact, you are either in the Word and the Word is conforming you to the image of Jesus Christ, or you are in the world and the world is squeezing you into its mold." Howard Hendricks *Living by the Book*

"Christian meditation is not emptying our mind as in some religions, but it is thinking deeply on a single topic. Meditation leads to exciting discoveries, a refreshed spirit, and transformation of character." *Topical Memory System Course Workbook*

- Not emptying, but filling our minds.
- Reflecting, pondering, thinking ...
- Do you know how to worry?
 - •Then you know how to meditate!
- There are lots of ways to meditate!
 - Paraphrasing
 - Asking Questions
 - Praying
 - Emphasizing different words or phrases
 - Finding cross-references
 - Reading the context
 - Different translations



Meditate † Apply † Succeed


What Do Others Say About Scripture Memroy?

Rooted and built up in him, strengthened in the faith as you were taught, and overflowing with thankfulness. Colossians 2:7 (NIV) *Play the scripture memory video from www.2-7series.org.*





- We will memorize 3 verses! 1 Thessalonians 5:16-18
- Write the topic, year, start and stop dates on the front.
- Write the reference and passage on the back.
- Or you can skip the topic and put the reference on the front!
- My topic for these verses is "Walking with God."
- Anchor first 2 words to topic/reference by repeating 10 times.
- Add a phrase and repeat 10 times.
- Continue to add until you say the complete verse 10 times.
- You can put the reference on the front instead of a topic.
- I like to put the translation in parentheses.
- If you hand write the passage, you can flip the card vertically.
- Pick a scripture buddy to work with.
- We will meditate by praying over the verse. I like to start my prayer with praise and/or thanks.



John 5:24

[24] Truly, truly, I say to you, whoever hears my word and believes him who sent me has eternal life. He does not come into judgment, but has passed from death to life. (ESV)

Final Encouragement

Bible memorization is absolutely fundamental to spiritual formation. If I had to choose between all the disciplines of the spiritual life, I would choose Bible memorization, because it is a fundamental way of filling our minds with what it needs. This book of the law shall not depart out of your mouth. That's where you need it! How does it get in your mouth? Memorization.

Dallas Willard

Play the John Piper video.



Scripture Memory: Sharpening & Carrying the Sword of the Spirit Scripture Memory: Sharpening the Sword of the Spirit. KMI 2016

[Scripture Memory: Sharpening and Carrying the Sword of the Spirit. Memorizing scripture can help you gain deeper understanding, increase your faith, think like God, overcome temptation, guard your mind, protect yourself and your family, minister to others, and fellowship with Jesus. I know it sounds really hard, but it is a lot easier than you would think! Join us for a practical workshop to learn simple, but effective, techniques to help you sharpen and carry the sword of the Spirit with you wherever you go.]

PART I - WHY MEMORIZE SCRIPTURE: CHUCK MADDEN

PART II - HOW TO MEMORIZE SCRIPTURE: TOM YOUNG

- 1. Write start date on left and finish date (30 or 60 days) on right.
- 2. Fully memorize the scripture on the 1st day.
- 3. Anchor first 2 words to topic/reference by repeating at least 10 times.
- 4. Add a phrase and repeat at least 10 times.
- 5. Continue to add until you say the complete verse at least 10 times.
- 6. You can put the reference on the front instead of a topic.
- 7. I like to put the translation in parentheses.
- 8. Review the verse at least once a day until the finish date.
- 9. Then review the verse once a week.